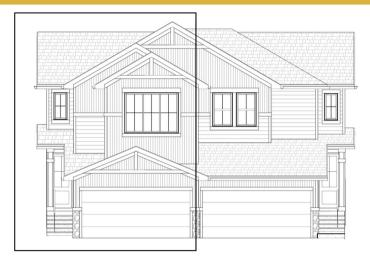
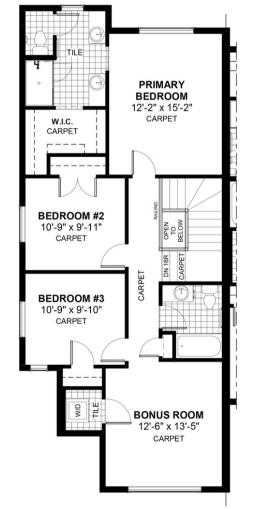
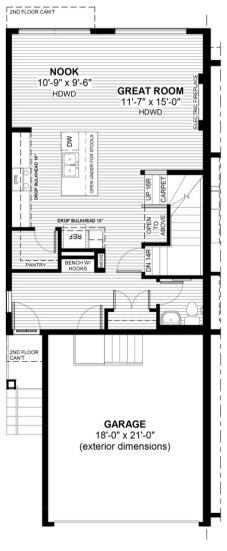
WATERTON

125 Waterford Heath • Waterford, Chestermere









FEATURES

- Duplex (Left Unit)
- 9' Main Floor Ceiling
- Quartz Countertops
- Electric Fireplace
- ✓ Walk-In Pantry
- Eng. Hardwood Floors
- ✓ Wrought Iron Railings
- ✓ Upper Floor Laundry
- Double Vanities to Ensuite
- ✓ Built-In Bench to Entry



NOTES



*Price includes lot&gst. Price, features & plan are subject to change at any time. All plans/designs are the exclusive property of Douglas Homes Ltd.